

MYSON has a range of traditional towel warmers that will give your bathroom a classic, vintage and elegant feel. From simple rails to more elaborate designs, there is something for everyone. Our traditional range is manufactured from the highest quality brass and all come with a beautiful, highly polished chrome finish that will add a touch of class to any bathroom. We also offer a range of accessories that complement the range and add the finishing touch, see page 138.

- Our traditional collection offers varied designs and includes both wall and floor mounted models
- There are combination products, such as DEE, that offer high heat outputs as well as traditional design
- Wow factor products, such as BUTTERMERE and AWE will stand out in any traditional bathroom design







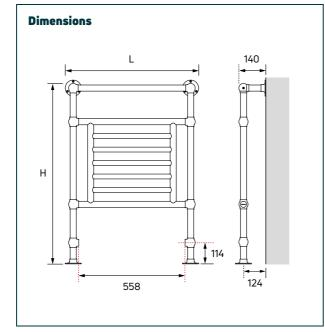
## AWE

AWE is an attractive and distinguished design. It is a floor standing towel warmer that will make a very stylish addition to any bathroom. It is manufactured from quality brass with a highly polished chrome plated finish which will create a focal point in any bathroom.



## General specification

$\checkmark$	CERTIFICATION Manufactured and tested		<b>CONNECTIONS</b> 2 x ½" BSP as standard.
	to BS EN 442 & EN 442. Carries the CE & UKCA Mark. Produced under	$\bigotimes$	AIR VENTS Integrated.
	a quality management system - ISO 9001:2015, environmental management system - ISO 14001:2015 and	Ô	OPERATING PRESSURES Tested to a pressure of 6.9 bar. Working pressure of up to 5.3 bar.
~	Occupational health and safety management system - OHSAS 18001.	<b>N</b>	<b>DUAL FUEL</b> PTC200 dual fuel heater kit available. Please see
( <b>P</b> )	GUARANTEE 10 year guarantee from date of purchase against manufacturing defects.	APM	page 138. APM° TECHNOLOGY PTC heater kit comes with APM° technology. Please
R	<b>COLOUR</b> Finished in chrome.	~	see page 265.
	MATERIAL Manufactured from brass.	B	DELIVERY Non-stocked item: 8 - 10 weeks.
Â	ACCESSORIES Please see page 138.	Þ	<b>VALVES</b> Please see page 234.
Ô	SYSTEM (INDIRECT) 2 pipe pumped indirect domestic and commercial heating applications.		ore general information, e see page 264.
<b>\$</b>	SYSTEM (DIRECT) Suitable for direct sustems. Please refer to		



## Weight & n-coefficient

Model	Weight (kg)	n-Coefficient
B27/1	10.50	1.240

## **Technical information & heat outputs**

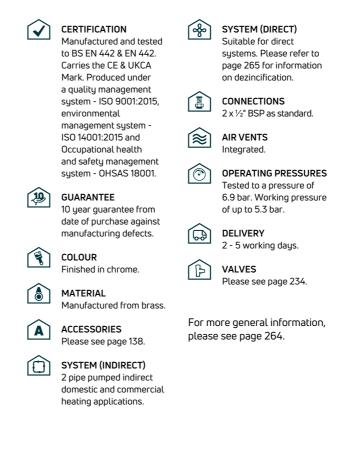
page 265 for information on dezincification.

Order Code	Nominal Height (H) (mm)	Nominal Length (L) (mm)	Heat Outputs @ $\Delta T$ 50°C Heat Outputs @ $\Delta T$ 30°C			Dual Fuel Rating	
	(1111)	(11111)	Watts	Btu/h	Watts	Btu/h	Watts
B27/1*	955	693	223	761	118	403	200
*Non-stock - made to order only.							

# **BUTTERMERE**

BUTTERMERE is a classic floor standing design that is guaranteed to add a strong, traditional feel to a bathroom. Its doublesided, curved shape and timeless look is both stylish and practical. It is manufactured from quality brass with a highly polished chrome plated finish which will create a focal point in any bathroom.

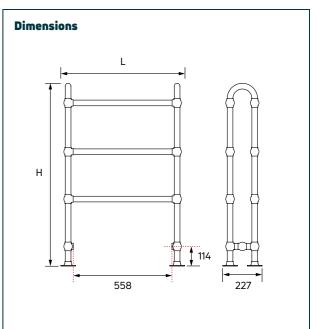
## General specification



#### **Technical information & heat outputs**

Order Code	Nominal Height (H)	Nominal Length (L)	
	(mm)	(mm)	
B30	1026	693	




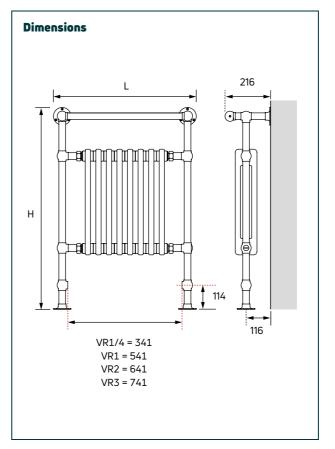


## Weight & n-coefficient

Model	Weight (kg)	n-Coefficient	
B30	15.10	1.190	

Heat Outputs @ $\Delta T$ 50°C		Heat Outputs @ $\Delta T$ 30°C		
Watts	Btu/h	Watts	Btu/h	
325	1109	177	604	





## General specification

 $\widehat{\mathbf{A}}$ CERTIFICATION

Manufactured and tested to BS EN 442 & EN 442. Carries the CE & UKCA Mark. Produced under a quality management system - ISO 9001:2015, environmental management system - ISO 14001:2015 and Occupational health and safety management system - OHSAS 18001.

1 GUARANTEE

10 year guarantee from date of purchase against manufacturing defects.



 $\bigcirc$ 

Frame finished in chrome. Radiator in white (RAL 9016).

MATERIAL Frame manufactured from brass. Radiator manufactured from steel.

ACCESSORIES (A) Please see page 138.

SYSTEM

2 pipe pumped indirect domestic and commercial heating applications.

## **Technical information & heat outputs**

Order Code	Nominal Height (H) (mm)	Nominal Length (L) (mm)	Heat Outputs @ ∆T 50°C		Heat Outputs @ $\Delta T$ 30°C		Dual Fuel Rating
	()	()	Watts	Btu/h	Watts	Btu/h	Watts
VR1/4*	955	476	423	1443	226	771	300
VR1	955	676	602	2054	322	1099	400
VR2*	955	776	692	2361	370	1262	500
VR3*	955	876	783	2672	419	1430	500

inbetween a traditional elegant chrome frame, this radiator offers you the best of both worlds.

## **DEE** General information, technical & heat outputs

## Weights & n-coefficients

Model	Weight (kg)	n-Coefficient		
VR1/4	15.60	1.224		
VR1	21.30	1.224		
VR2	24.40	1.224		
VR3	27.00	1.224		

## **Dual fuel heater kits**

Model	Dual Fuel Order Code
VR1/4	PTC300
VR1	PTC400
VR2/VR3	PTC500



## CONNECTIONS

2 x ½" BSP as standard.



#### AIR VENTS Integrated.



## OPERATING PRESSURES

Tested to a pressure of 9.6 bar. Working pressure of up to 7.4 bar.



APM APM® TECHNOLOGY

above or page 138.

PTC heater kit comes with APM° technology. Please see page 265.

PTC dual fuel heater kit options available. Please see table



2 - 5 working days. Non-stocked items: 8 - 10 weeks.



VALVES Please see page 234.

For more general information, please see page 264.


\*Non-stock - made to order only.

## 

INN is a simple but stylish floor standing design that will enhance any bathroom. It has a classic, minimalistic look that is also very practical, making it an ideal choice for creating an understated, traditional feel. It is manufactured from quality brass with a highly polished chrome finish.



## General specification



Dimensions

## Weight

Model	Weight (kg)
B24/1	8.50

## **Technical information & heat outputs**

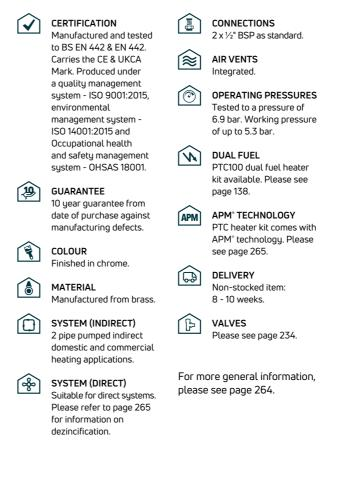
for information on dezincification.

Order Code	Nominal Height (H) (mm)	Nominal Length (L) (mm)	Heat Outputs @ ∆T 50°C		Heat Outputs @ ∆T 30°C		Dual Fuel Rating
	(1111)/	(11117)	Watts	Btu/h	Watts	Btu/h	Watts
B24/1	955	693	146†	498 <sup>†</sup>	79 <sup>†</sup>	269 <sup>†</sup>	100
<sup>+</sup> Outputs NPD, see page 265.							

# SAXBY

SAXBY is a classic towel warmer design that is both simple and traditional. It is a practical and unobtrusive choice and will subtly enhance your bathroom with the benefit of both style and function. It is manufactured from quality brass and has a highly polished chrome plated finish.

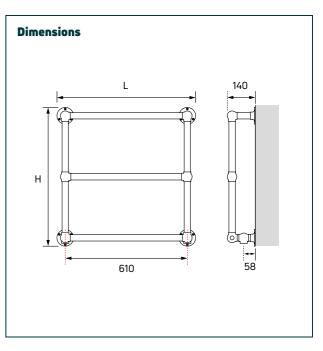
## General specification



## Technical information & heat outputs

Order Code	Nominal Height (H) (mm)	Nominal Length (L) (mm)	Heat Output	s @ ∆T 50°C	Heat Output	s @ ∆T 30°C	Dual Fuel Rating	
	(1111)	(11111)	Watts	Btu/h	Watts	Btu/h	Watts	
B34/1*	693	693	199 <sup>†</sup>	679 <sup>†</sup>	10†	367†	100	
*Non-stock - made to order only. <sup>†</sup> Outputs NPD, see page 265.								
Complete Heating Solutions March 2024 123								





## Weight

Model	Weight (kg)
B34/1	7.50

## THIRLMERE

THIRLMERE is an elegant, minimalist design that projects a classic and simple style. It makes a subtle but important addition to any bathroom - unobtrusively and quietly satisfying the need for both style and function. It is manufactured from quality brass and has a highly polished chrome plated finish.



## General specification

ſ

ſ

	CERTIFICATION Manufactured and tested to BS EN 442 & EN 442. Carries the CE & UKCA		CONNECTIONS 2 x ½" BSP as standard.
	Mark. Produced under a quality management system - ISO 9001:2015, environmental management system - ISO 14001:2015 and Occupational health	Ô	Integrated. OPERATING PRESSURES Tested to a pressure of 6.9 bar. Working pressure of up to 5.3 bar.
	and safety management system - OHSAS 18001.		<b>DUAL FUEL</b> PTC150 dual fuel heater kit available. Please see
<b>P</b>	GUARANTEE 10 year guarantee from date of purchase against manufacturing defects.	APM	page 138. APM <sup>®</sup> TECHNOLOGY PTC heater kit comes with APM <sup>®</sup> technology. Please
<b>R</b>	<b>COLOUR</b> Finished in chrome.		see page 265.
٢	MATERIAL Manufactured from brass.		DELIVERY Non-stocked item: 8 - 10 weeks.
$\widehat{\Box}$	SYSTEM (INDIRECT) 2 pipe pumped indirect domestic and commercial heating applications.		VALVES Please see page 234.
*	SYSTEM (DIRECT) Suitable for direct systems. Please refer to page 265 for information on		ore general information, oree page 264.

Dimensions 140 L Н ित्न 58 457

## Weight

Model	Weight (kg)
B35/1	10.50

## Technical information & heat outputs

dezincification.

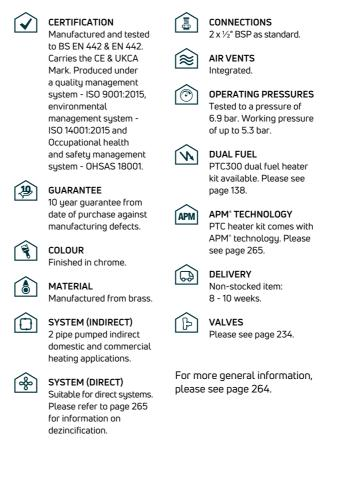
	Order Code	Nominal Height (H) (mm)	Nominal Length (L) (mm)			Heat Outputs @ ∆T 30°C		Dual Fuel Rating	
	(11111)	(11111)	Watts	Btu/h	Watts	Btu/h	Watts		
	B35/1*	1303	540	226†	770†	122†	416 <sup>†</sup>	150	
_	*Non-stock - made to order only <sup>1</sup> Outputs NPD, see page 265								

\*Non-stock - made to order only. \*Outputs NPD, see page 265.



ULLSWATER adds a touch of traditional style for any bathroom. It has a timeless quality which exudes rustic charm and its simple, rectangular framed design can be enhanced with traditional look valves for a truly authentic feel. It is manufactured from quality brass and has a highly polished chrome plated finish.

## General specification

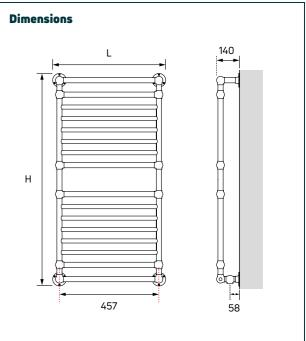


## Technical information & heat outputs

Order Code	Nominal Height (H) (mm)	Nominal Length (L) (mm)	Heat Output	s @ ∆T 50°C	Heat Output	s @ ∆T 30°C	Dual Fuel Rating
	(11111)	(1111)	Watts	Btu/h	Watts	Btu/h	Watts
B36/1*	1302	540	350	1194	188	641	300
						*Non-stock -	made to order only.

#### **ULLSWATER** General information, technical & heat outputs





## Weight & n-coefficient

Model	Weight (kg)	n-Coefficient
B36/1	14.40	1.218

## **TOWEL WARMERS**

Accessories

Product	Description	Order Code	Chrome
Discreet Wire Kit	Covers the element end and cable. Suitable for the entire MYSON APM <sup>®</sup> electric range and selected dual fuel models.	DISCREET*	~
Cone Wire Kit	Covers the element end. Suitable for the entire MYSON APM <sup>®</sup> electric range and selected dual fuel models.	CONE*	~
Heater Kits EC0450 & MHK	Dual fuel heater kit. Suitable for: KASAI, INTERLUDE, MARANOA, AVONMORE & TYNE. Multi-rail heater kit including APM® technology. Suitable for: LINDI, ANGARA & FERLO.	EC0450 MHK200 MHK300 MHK500	\$ \$ \$ \$
Heating Element	Dual fuel heating elements with APM® technology. Suitable for: STOUR, AWE, DEE, INN, SAXBY, THIRLMERE & ULLSWATER.	PTC75 PTC100* PTC150* PTC200* PTC300 PTC400 PTC500	\$ \$ \$ \$ \$ \$ \$ \$ \$
Sleeving Kit	Covers water pipes and the holes through which they come. %" to suit the valves used. Suitable for floor standing products.	SK15*	1

Product	Description	Order Code	Chrome	White
Towel Peg	Suitable for: FERLO, ANGARA, LINDI, AVONMORE, TYNE, FATALA & KASAI.	TPEG1	1	-
Towel Peg	Suitable for: FERLO, ANGARA, LINDI, AVONMORE, TYNE, FATALA & KASAI.	TPEG3*	✓ (Pack of 2)	✓ (Pack of
Towel Peg	Suitable for: FERLO, ANGARA, LINDI, AVONMORE, TYNE, FATALA & KASAI.	TPEG4*	✓ (Pack of 2)	✓ (Pack of
Towel Rail	500mm wide suitable for: FERLO, ANGARA, LINDI, AVONMORE, TYNE, FATALA & KASAI.	TRAIL1*	✓ (Straight & Curved)	✓ (Straigh Curveo
Towel Rail	600mm wide suitable for: FERLO, ANGARA, LINDI, AVONMORE, TYNE, FATALA & KASAI.	TRAIL2*	✓ (Straight & Curved)	✓ (Straigh Curveo
Towel Rail	Suitable for: FERLO, ANGARA, LINDI, AVONMORE, TYNE, FATALA & KASAI.	TRAIL3*	1	1
Towel Ring	ng Suitable for: FATALA & KASAI.		1	-
Towel Ring Suitable for: FERLO, ANGARA, LINDI & AVONMORE.		TRING1*	J	1
Laundry Rail (chrome)	Suitable for: KASAI & FATALA.	LRAIL*	1	-
Glass Shelf (chrome)	Suitable for: KASAI & FATALA.	GSHELF*	1	-

\*Non-stock - made to order only.

\*Non-stock - made to order only.